OCTOBER % 18 - 19 %

Ţ,



SLICE worldwide



DIGITAL

EDUCATION


OCTOBER 8
18 to 19 8

#STROKE #WORLDWIDE #HYBRID 100% EDUCATIONAL 100% FREE

> SLICE WORLDWIDE

> > VORKSHOPS

9th edition

















WHAT IS THE SLICE ?

SLICE Worldwide is an international multidisciplinary conference dedicated to stroke treatment.

This digital event concerns the treatment and care of strokes. This congress brings together:

- Neuroradiologists
- Neurologists
- Anesthetists
- Emergency doctors
- Nurses
- Technicians
- Junior doctors

The objective is to allow a multidisciplinary discussion and rewarding debates around the theme.

EDUCATIONAL PRACTICAL

After 5 years of an in-person format, the congress toward a digital version in 2020, in order to allow all practitioners to participate. The distribution tools offer maximum visibility to stakeholders in the speciality.



In fact, the congress is:

- Free
- Broadcast online
- Accessible on catchup,

During the first digital broadcast, SLICE Worldwide accumulated more than 85,000 views over the 3 days of congress. Viewing figures over the year are even more significant because SLICE is broadcast on catchup.

OCTOBER 18-19, 2023 MAIN SESSIONS

THE STROKE GAME / RECORDED



Presentations of case resolutions in the form of a "serious game". Step by step, from the emergency call to the resolution on high fidelity silicon models in the angiosuite, the members of the SLICE Academy will work along with faculty members to solve these real cases reconstitutions.

MY BEST TECHNIQUES



Discussions on stage between the faculty members and the SLICE academy, about good practice to adopt. The aim is to get tips and tricks.



SYMPOSIUM

In order to make the symposia more attractive, SLICE offers the promotion of partners in the form of: LIVE (speaker onsite) conference,

Quiz with the participants on stage - the SLICE Academy.

DELPHI CONSENSUS

Debate on the issues encountered by the whole community. During these discussions, specialists highlight their opinion based on practical experience and debate with the other specialists present.

The essence of the debates is summarised and registered as the best practices to adopt.





WORLD THROMBECTOMY MAPPING SERVICE

The goal is to identifying the geographical dynamics of access to thrombectomy worldwide and improve the stroke network worldwide by understanding needs.

START-UP MOMENT



Dedicated moments for start-ups to pitch.



RECORDED CASE

Recorded on real case patient on a stroke center.

OCTOBER 18, 2023



LIVE : 9 a.m. to 6 p.m. CEST

AM

DELPHI CONSENSUS

Thrombectomy in Large Core Stroke

- 9 a.m. OPENING
- 9:05 a.m.



10:30 a.m.



SYMPOSIUM MEDTRONIC

10:50 a.m.

STROKE GAME Too Old Too Distal



STROKE GAME

Ultra Distal



11:40 a.m.

12:35 p.m.

SYMPOSIUM



STRYKER

Procedural, Clinical and Safety Outcomes in Acute Ischemic Stroke Stratified by Operator Techniques and Clot Location - Insights from the ASSIST Registry BY Prof. Marios Psychogios

12:55 p.m. BREAK

PM

1:25 p.m.



BEST TECHNIQUES Calcified clot challenge

2:48 p.m.

STROKE GAME

minor stroke worsening after stand alone medical treatment

4:18 p.m.



SYMPOSIUM Penumbra

BEST TECHNIQUES

Aspiration 3.0 : First experience with red 7 BY Prof. Vincent Costalat

4:38 p.m.



5:18 p.m.

SYMPOSIUM

ASPIRATION 4.0

MicroVention

Safety and Effectiveness of SOFIA/SOFIA PLUS for direct aspiration as first-line treatment in patients with acute anterior ischemic stroke: Results from the prospective, multicentric SESAME study By Prof. Markus Möhlenbruch

5:43 p.m.



BEST TECHNIQUES

Push and Fluff by Raul Nogueira



BEST TECHNIQUES

In silico research



OCTOBER 19, 2023



LIVE : 9 a.m. to 1:30 p.m. CEST

AM

9 a.m.

OPENING

9:05 a.m.

World Thrombectomy Mapping Service





STROKE GAME Post Mechanical Thrombectomy early reocclusion

10:55 a.m.



DELPHI CONSENSUS Tandem Dissection



BEST TECHNIQUES First line : Double stent approach, future or futile ?



DELPHI CONSENSUS Incremental EVT strategy in front of unproductive passes

12:30 p.m.



STROKE GAME Isolated carotid occlusion : when to treat?

OUR FACULTY



Dr. Caroline ARQUIZAN Neurologist Department of Neurology Gui de Chauliac University Hospital Montpellier, France



Professor of Neurointervention, Belgium



Pr. Gregory ALBERS Stroke and vascular neurologist Director, Stanford Stroke Center, Stanford Medical Center, CA USA



Dr. Frédéric CLARENCON Head of the Interventional Neuroradiology unit. Sorbonne University. Pitié-Salpêtrière Hospital, Paris, FRANCE



Pr. Ameer HASSAN

Head of Neuroscience Department Director Endovascular Surgical Neuroradiology Director Clinical Neuroscience Research Valley Baptist Medical Center - Harlingen, Texas



Pr. René CHAPOT Professor and Head of Department of Neuroradiology and endovascular Therapy Krupp Hospital, Essen, Germany



Pr. Jerôme BERGE

Radiology and medical imaging / Diagnostic and therapeutic neuroradiology, Pellegrin Hospital, Bordeaux, France



Pr. Jan GRALLA Head and director of the Institute of Diagnostic and Interventional Neuroradiology at the Inselspital of the University Hospital, Berne, Switzerland



Pr. Vincent COSTALAT Department of Therapeutic & Diagnostic Neuroradiology (Head) Hopital Gui de Chauliac, CHU de Montpellier

OUR FACULTY



Pr. Tudor JOVIN Medical Director, Cooper Neurological Institute Chairman and Chief of Neurology Stroke Neurologist Professor of Neurology Professor of Neurological Surgery.



Dr. Demetrius LOPES Cerebrovascular Neurosurgeon Director Stroke and Cerebrovascular Surgery AdvocateAurora Health Chicago, IL USA



Pr. Christian JORGENSEN Director of the Institute of Regenerative Medicine & Biotherapies Head of Clinical Immunology Department, Montpellier University Hospital National Academy of Medicine Montpellier, France



Dr. Anne-Christine JANUEL Interventional Neuroradiologist the University Hospital, Toulouse, France



Dr. Bertrand LAPERGUE Chef de Service Service de Neurologie et Unité de Neuro Vasculaire Hôpital FOCH. Université Versailles-Saint-Quentin-en-Yvelines



Dr. Christopher KELLNER Cerebrovascular neurosurgeon, Director of the intracerebral Hemorrhage Program, Mount Sinai, Hospital, New York, USA



Pr. Zhongrong MIAO Professor of Neurology and Neuroradiology Director of Interventional Neuroradiology Beijing Tiantan hospital Capital Medical University



Dr. Mario MARTINEZ-GALDAMEZ

Hospital Clínico Universitario de Valladolid · Interventional Neuroradiology MD - Spain



Pr. Paolo MACHI

Neuroradiologist Department of Diagnostic and Interventional Neuroradiology, Geneva University Hospitals, Switzerland

OUR FACULTY



Pr. Marios PSYCHOGIOS Head of Diagnostic and Interventional Neuroradiology University Hospital Basel, Switzerland



Dr. Raul NOGUEIRA Director, Neuroendovascular Service Marcus Stroke & Neuroscience Center, USA



Pr. Francisco MONT'ALVERNE Neurorradiologista Intervencionista – Hospital Geral de Fortaleza, Brazil



Pr. Wim VAN ZWAM Interventional Radiologist Maastricht University Medical CentreMaastricht. The Netherlands



Dr. Marc RIBO Interventional Neurologist Stroke Unit, Neurology Hospital Vall d'Hebron. Barcelona

ACADEMY MEMBERS



Dr. Kristian KARLOVIC Radiology resident, University Clinical Hospital Mostar, Bosnia and Herzegovina



Dr. Andrei FILIOGLO Interventional Neurologist, Institute of Emergency Care, Chisinau, Republic of Moldova



Dr. Saleem ALBALAWY Neurology Consultant Aliman General Hospital (AIGH), Riyadhl



Dr. Teodora SAKELAROVA MD, Neurologist at Pirogov Hospital, Sofia, Bulgaria



Dr. Orlando LOPEZ Interventional Radiologist, Medicadiz Clinic, Colombia



Dr. Yi SHEN Beijing Tsinghua Changgung Hospital, Department of Neurology, Attending physician

7 doctors are invited to participate in the congress on site through :

Case presentation
Live serious gaming
Stroke game

• Quizz...

COURSE ORGANISATION




Vincent COSTALAT Federico CAGNAZZO Cyril DARGAZANLI Grégory GASCOU Razvan RADU Olivier MARTIN Quentin VARNIER

Neurointerventionalist Department of Interventional Neuroradiology Gui de Chauliac University Hospital Montpellier, France







PARTNERS







Q'apel











SENS

acandis



ENDORSEMENTS





 Θ ENDORSED






















Master & Fellow

447 rue de la tour de Candelon 34090 Montpellier, France contact@masterandfellow.com

SLICE Worldwide

October 18-19, 2023 Stroke Live Course www.slice-worldwide.com